

# FROM THE BEST CHICKEN PROVIDERS, WITH OUR UNIQUE SERVICE.

Find with us the best poultry offers, from the best suppliers, with the best quality and the unique customer service of Andes Global Trading.





# NEWSLETTER

October 24, 2023

Summary	2
Pork Statistics	3
Pork Price Forecasts	4-8
Beef Statistics	9-10
Beef Price Forecasts	11-14
Chicken Statistics	15-16
Chicken Forecasts	17-19
Turkey Statistics	20
Turkey Forecasts	21-22
Cattle On Feed	23
MX Statistics	24-26
Colombia Pork Price	27-28
Global Pork Prices	29
Commodity Futures	30-31

### Pork Market Trends:

L TRADINO

- Market has become somewhat disjointed. Futures are at contract lows and the wholesale price index has been steadily declining for the last two month. However, not all pork prices are down. Loin prices continue to hold up and brisket bones have been steadily moving higher.

- Lower prices for processing items (hams, bellies, trim) have been the main contributors to the decline of the pork cutout. Pork supply is seasonally higher (+15% since July) and there is little desire on the part of processors to put product in cold storage. Slaughter is expected to be heavy for the next 6 weeks and hog carcass weights will continue to increase. For now buyers seem content to sit on the sidelines.

- Lower turkey prices may be affecting ham sales. Last year whole turkey prices were at record levels as millions were destroyed to prevent the spread of HPAI. Current turkey prices are as much as 40% lower than a year ago.

#### **Chicken Market Trends:**

- Broiler slaughter in the last four weeks has been about 3% lower than a year ago but above 2021 levels. Given the steady decline in egg sets and chick placements, we expect slaughter to decline further in Nov/Dec.

- The decline in slaughter is in response to the seasonal decline in demand in Q4. It happens every year and it will happen this year as well. But some of the decline in slaughter has been offset by heavier birds coming to market. Production of big processing type birds (avg. 9 lb. live) has increased by almost 100 million pounds/week compared to early August. As a result, the supply of products such as jumbo breasts, trim, MSC, far outpaces demand. Processors are also unwilling to add to already heavy freezer inventory. The result is ample supply and lower prices in the spot market for jumbo breasts and more recently b/s thigh meat. Leg quarters, drums and wings, however, holding steady.

#### Beef Market Trends:

- Wholesale beef price index has been steady in recent weeks as high prices for chuck and round cuts have offset the seasonal decline in the price of steak cuts.

- Despite the high price of cattle, there are still opportunities in the US beef market. Brisket prices are significantly lower than in the summer and the price of 50CL beef has been cut in half. Flap meat and inside skirts are also trading significantly below summer levels.

- Chuck and round prices continue to trade very firm due to lower slaughter and retailers featuring less expensive and seasonally appropriate beef cuts. Prices of these items, be this clods, inside rounds or flats are expected to trade around current levels in the near term but then move lower between mid November and mid December. Higher than expected feedlot inventories should bolster slaughter into year end and present buying opportunities this winter.

#### **Turkey Market Trends**

- USDA continues to report cases of HPAI in some northern states. The number of turkeys destroyed so far this month is around 500k head. While significant for some market participants, this is still far lower than the +4 million birds destroyed last fall to control the spread.

- In the near term the new cases of HPAI have not had a significant supply impact but they have had a psychological effect. The heightened risk has caused some suppliers to pull offerings and maintain freezer stocks while some processors that have made commitments to customers have sought to increase their safety stock.

- Breast meat prices continue to be quoted at steady prices, largely because large users have to contend with a slowdown in sales and there are thus ample spot loads. Drums and wings remain in very tight supply as export demand outpaces availability. MST quoted steady but with softer undertone.













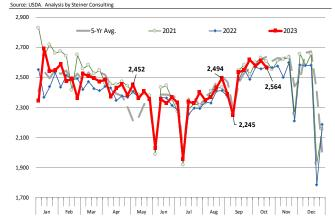
### **Pork Market - Supply Situation & Outlook**

### **Weekly Pork Production Statistics**

Source: USDA

		Slaughter (1000 hd)	% CH.	Dressed Wt LBS	% CH.	Production (Million lbs)	% CH.
Year Ago	22-Oct-22	2,571		214.0		550.9	
This Week	21-Oct-23	2,610	1.5%	210.0	-1.9%	547.2	-0.7%
Last Week	14-Oct-23	2,609		209.0		545.0	
This Week	21-Oct-23	2,610	0.0%	210.0	0.5%	547.2	0.4%
YTD Last Year	22-Oct-22	100,513		215.5		21,656	
YTD This Year	21-Oct-23	101,911	1.4%	212.8	-1.3%	21,695	0.2%
Quarterly Hist	ory + Forecasts						
Q1 2022		31,604		218.5		6,905	
Q2 2022		30,619		216.8		6,639	
Q3 2022		30,967		211.0		6,534	
Q4 2022		32,132		215.3		6,919	
Annual		125,322	Y/Y % CH.	215.4	Y/Y % CH.	26,996	Y/Y % CH.
Q1 2023		22 560	3.1%	217.1	-0.6%	7 071	2.4%
-		32,569				7,071	
Q2 2023		30,780	0.5%	214.2	-1.2%	6,592	-0.7%
Q3 2023		31,225	0.8%	207.8	-1.5%	6,488	-0.7%
Q4 2023		33,096	3.0%	213.0	-1.1%	7,050	1.9%
Annual		127,671	1.9%	213.0	-1.1%	27,200	0.8%
Q1 2024		32,243	-1.0%	217.4	0.1%	7,010	-0.9%
Q2 2024		30,934	0.5%	214.8	0.3%	6,645	0.8%
Q3 2024		32,038	2.6%	209.0	0.6%	6,696	3.2%
Q4 2024		33,790	2.1%	214.5	0.7%	7,248	2.8%
Annual		129,005	1.0%	213.9	0.4%	27,598	1.5%

#### WEEKLY HOG SLAUGHTER. '000 HEAD



Barrow/Gilt Dressed Carcass Weights, 5-day Moving Avg. - Packer Hogs Based on Daily MPR Report, LM\_HG201. Data through Oct 19, 2023. Analysis by Steiner Consulting





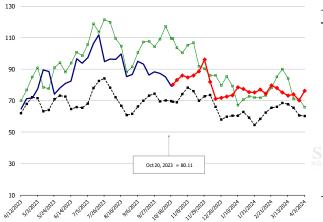




\$/cw

YEAR OVER YEAR PRICE COMPARISON AND FORECAST

PRICE HISTORY AND FORECAST



2023 Wednesday Date

	5-YR. AVG	YR. AGO	CURRENT	FORECAST	% CH.
Apr	62.99	73.80	66.40		-10.0%
May	65.34	81.18	82.11		1.2%
Jun	67.84	93.48	83.97		-10.2%
Jul	74.07	113.64	101.48		-10.7%
Aug	66.98	101.93	90.66		-11.1%
Sep	68.10	103.88	89.55		-13.8%
11-Oct		117.14	85.07		-27.4%
20-Oct		109.49	80.11		-26.8%
1-Nov		100.37		86.04	-14.3%
Oct	68.45	107.83		83.00	-23.0%
Nov	73.58	99.64		86.00	-13.7%
Dec	64.41	84.24		78.00	-7.4%
Jan	59.25	72.46		75.00	3.5%
Feb	59.06	73.65		76.00	3.2%
Mar	65.35	76.14		76.00	-0.2%

Page

% CH.

-25.3%

-29.2%

-13.8%

6.1%

-3.8%

-9.4%

-12.9%

-19.2%

-22.7%

-16.0%

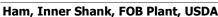
-20.6%

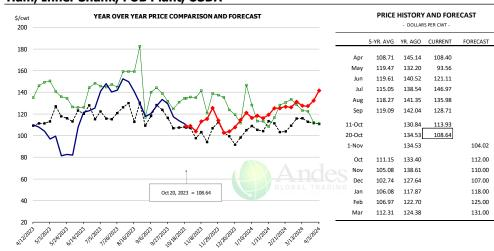
-16.2%

0.1%

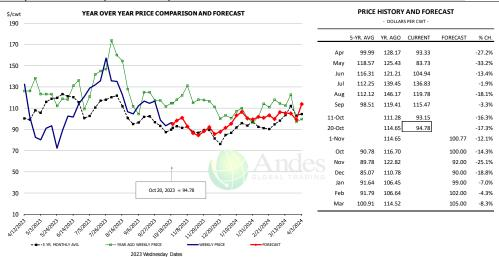
1.9%

5.3%













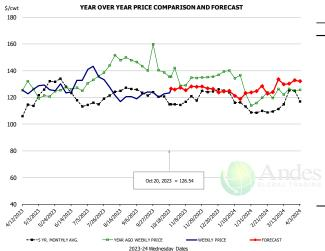
#### Loin, 1/4 Trimmed Loin VAC, FOB Plant, USDA

	5-YR. AVG	YR. AGO	CURRENT	FORECAST	% CH.
Ap	103.74	115.74	93.28		-19.4%
Ma	127.70	120.23	105.11		-12.6%
Jur	107.21	127.00	109.62		-13.7%
Ju	103.21	131.98	121.08		-8.3%
Au	g 102.45	126.73	117.61		-7.2%
Sep	100.35	120.97	117.21		-3.1%
11-Oc	:	113.16	115.54		2.1%
20-Oc	t	110.64	109.93		-0.6%
1-No	/	113.17		101.22	-10.6%
Oc	t 98.37	111.37		112.00	0.6%
No	/ 85.37	104.65		100.00	-4.4%
De	81.73	99.84		97.00	-2.8%
S Jar	n 89.39	103.98		95.00	-8.6%
Feb	94.47	98.34		96.00	-2.4%
Ma	100.41	95.74		98.00	2.4%

PRICE HISTORY AND FORECAST

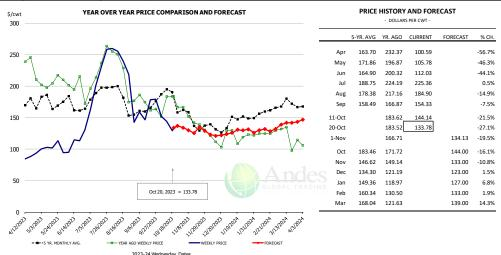


2023-24



PRICE HISTORY AND FORECAST - DOLLARS PER CWT -							
 	5-YR. AVG	YR. AGO	CURRENT	FORECAST	% CH.		
Apr	111.70	130.37	124.42		-4.6%		
May	128.13	121.28	127.20		4.9%		
Jun	123.48	126.72	131.54		3.8%		
Jul	115.81	133.79	138.38		3.4%		
Aug	122.44	142.21	123.49		-13.2%		
Sep	123.13	142.67	123.48		-13.4%		
11-Oct		138.63	122.60		-11.6%		
20-Oct		135.52	126.54		-6.6%		
1-Nov		128.66		127.35	-1.0%		
Oct	116.93	138.39		126.00	-9.0%		
Nov	118.45	132.82		127.00	-4.4%		
Dec	125.64	135.97		126.00	-7.3%		
Jan	116.64	131.95		125.00	-5.3%		
Feb	108.23	120.62		125.00	3.6%		
Mar	116.23	123.91		130.00	4.9%		

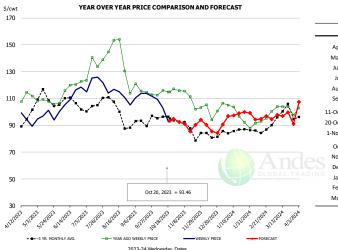
#### Belly, Derind Belly 9-13#, FOB Plant, USDA







#### Trim, Picnic Meat Combo Cushion Out, FOB Plant, USDA



		5-YR. AVG	YR. AGO	CURRENT	FORECAST	% CH.
	Apr	91.19	111.78	94.76		-15.2%
	May	107.06	104.56	97.13		-7.1%
	Jun	106.60	117.21	111.07		-5.2%
	Jul	105.14	131.41	123.39		-6.1%
	Aug	99.73	137.58	112.15		-18.5%
	Sep	91.03	114.84	111.66		-2.8%
11	L-Oct		115.93	103.10		-11.1%
20	0-Oct		114.76	93.46		-18.6%
1	-Nov		115.79		92.51	-20.1%
	Oct	94.23	114.84		100.00	-12.9%
	Nov	87.79	110.06		90.00	-18.2%
	Dec	83.08	102.87		88.00	-14.5%
	Jan	85.31	97.45		98.00	0.6%
	Feb	85.69	92.54		96.00	3.7%
	Mar	96.31	102.26		98.00	-4.2%

FORECAST

43.12

56.00 -21.3%

40.00 -39.8%

36.00 -37.9%

45.00 -24.2%

52.00 -21.2%

60.00 -9.6%

% CH.

-31.2%

-40.0%

-16.4%

-13.4%

-28.9%

-8.2%

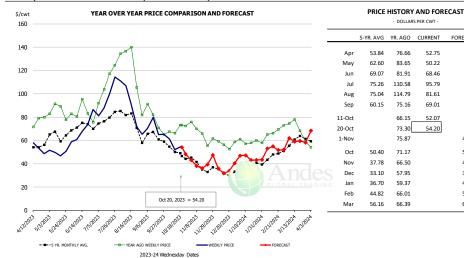
-21.3%

-26.1%

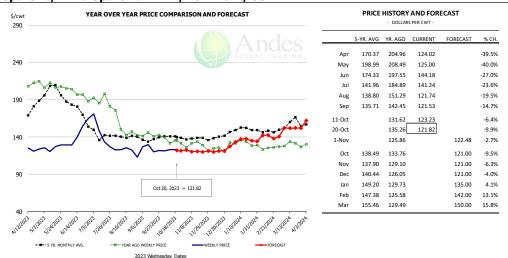
-43.2%

PRICE HISTORY AND FORECAST

#### Trim, 42% Trim Combo, FOB Plant, USDA



Sparerib, Trmd Sparerib - MED, FOB Plant, USDA







#### Jowl, Skinned Combo, FOB Plant, USDA

PRICE HISTORY AND FORECAST

% CH.

12.7%

5.9%

0.5%

0.9%

-21.2%

-21.4%

-11.3%

-12.1%

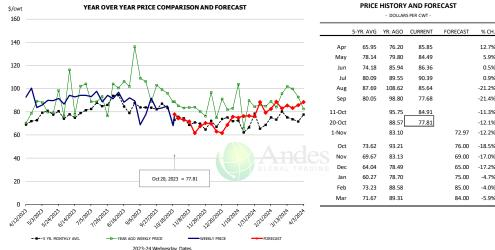
-12.2%

-18.5%

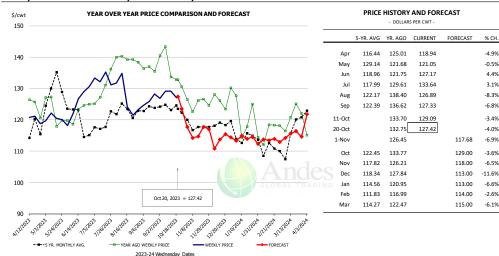
-4.7%

-4.0%

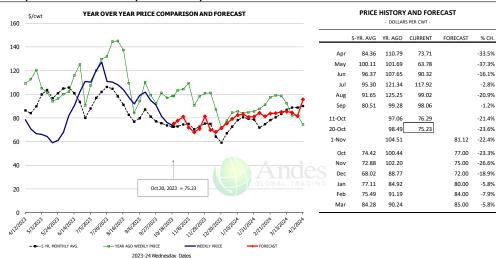
-5.9%



#### Loin, Boneless Sirloin, FOB Plant, USDA



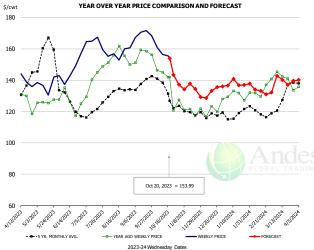
#### Trim, 72% Trim Combo, FOB Plant, USDA







#### Loin, Bnls CC Strap-on, FOB Plant, USDA



		- DOLLAR	S PER CWT -		
	5-YR. AVG	YR. AGO	CURRENT	FORECAST	% CH
Apr	132.52	125.14	136.28		8.9%
May	159.09	124.97	137.37		9.9%
Jun	126.16	127.86	146.06		14.29
Jul	120.09	140.67	163.43		16.29
Aug	132.34	155.10	156.68		1.09
Sep	135.43	157.08	170.54		8.69
11-Oct		145.05	156.41		7.89
20-Oct		142.01	153.99		8.49
1-Nov		127.46		137.10	7.69
Oct	132.61	136.56		160.00	17.29
Nov	119.71	122.34		137.00	12.09
Dec	117.87	122.51		130.00	6.19
Jan	117.49	130.08		138.00	6.19
Feb	119.16	134.17		133.00	-0.99
Mar	123.96	139.76		139.00	-0.59

DOLLARS PER CWT

109.81

110.96

116.47

100.05

104.78

101.11

108.96

105.09

104.68

107.31

99.38

92.90

89.54

92.77

97.35

CURRENT

102.65

106.53

116.77

116.87

115.17

124.70

143.53

145.55

FORECAST

138.71

144.00 34.2%

137.00 37.9%

130.00 39.9%

126.00 40.7%

120.00 29.3%

118.00 21.2%

% CH.

-6.5%

-4.0%

0.3%

16.8%

9.9%

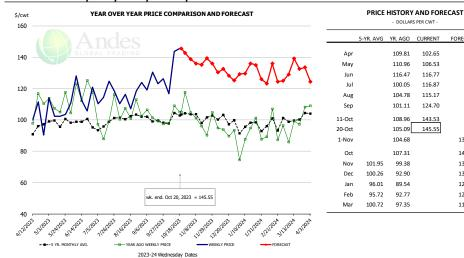
23.3%

31.7%

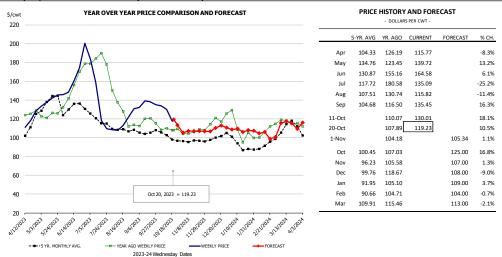
38.5%

32.5%

#### Brisket Bones, Full, 30#, USDA, FRZ



#### Butt, 1/4 Trim Butt VAC, FOB Plant, USDA





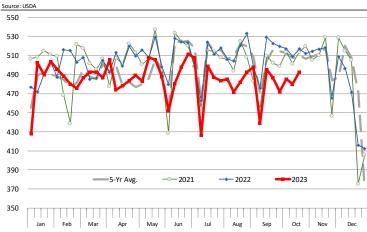


### **Beef Market - Supply Situation & Outlook**

## Weekly Beef Production Statistics

Source: USDA

		Slaughter (1000 hd)	% СН.	Dressed Wt LBS	% CH.	Production (Million lbs)	% CH.
		(1000110)	∕₀ Сп.	LDJ	% СП.		% СП.
Year Ago	22-Oct-22	674.9		834.0		561.8	
This Week	21-Oct-23	638.0	-5.5%	829.0	-0.6%	527.8	-6.1%
Last Week	14-Oct-23	617.0		829.0		510.0	
This Week	21-Oct-23	638.0	3.4%	829.0	0.0%	527.8	3.5%
YTD Last Year	22-Oct-22	27,376		825.1		22,590	
YTD This Year	21-Oct-23	26,122	-4.6%	819.3	-0.7%	21,403	-5.3%
Quarterly Hist	ory + Forecasts						
Q1 2022		8,406		835.5		7,023	
Q2 2022		8,673		815.3		7,072	
Q3 2022		8,754		816.1		7,144	
Q4 2022		8,492		830.4		7,052	
Annual		34,325	Y/Y % CH.	824.3	Y/Y % CH.	28,291	Y/Y % CH
Q1 2023		8,314	-1.1%	820.5	-1.8%	6,822	-2.9%
Q2 2023		8,278	-4.6%	810.6	-0.6%	6,710	-5.1%
Q3 2023		8,098	-7.5%	817.6	0.2%	6,621	-7.3%
Q4 2023		8,153	-4.0%	835.0	0.6%	6,808	-3.5%
Annual		32,843	-4.3%	820.9	-0.4%	26,960	-4.7%
01 2024		7,857	-5.5%	826.0	0.7%	6 400	-4.9%
Q1 2024 Q2 2024		7,857	-5.5% -6.5%	826.0 816.0	0.7%	6,490 6,316	-4.9% -5.9%
Q3 2024		7,486	-7.6%	810.0	0.7%	6,169	-6.8%
Q4 2024		7,495	-8.1%	840.0	0.6%	6,296	-7.5%
Annual		30,578	-6.9%	826.5	0.7%	25,270	-6.3%



WEEKLY STEER AND HEIFER SLAUGHTER. '000 HEAD

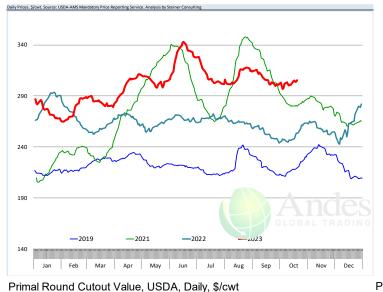
Weekly Average FI Cattle Carcass Weights (Includes Fed & Non Fed Cattle) Average Dressed Weight Per Carcass. Data Source: USDA AMS

erage D





## **Beef Primal Values**



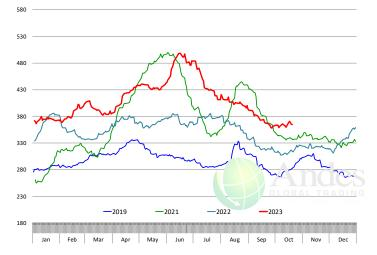
Primal Chuck Cutout Value, USDA, Daily, \$/cwt

Primal Rib Cutout Value, USDA, Daily, \$/cwt





Primal Loin Cutout Value, USDA, Daily, \$/cwt











% CH.

15.9%

12.1%

17.9%

10.1%

17.9%

29.9%

34.1%

47.6%

19.6%

38.7%

24.8%

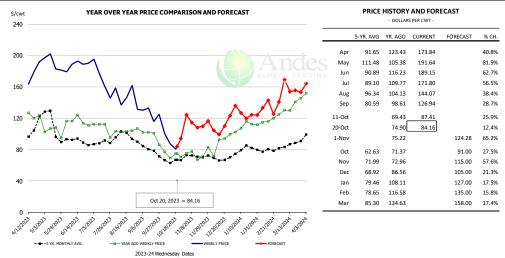
20.1%

17 2%

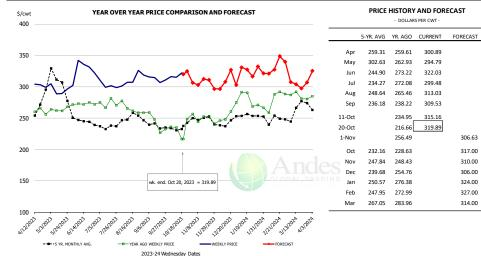
19.8%

10.6%

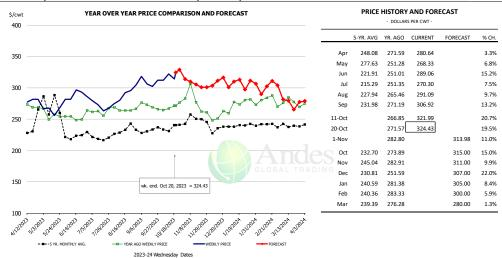
#### USDA, 50CL BEEF TRIM, FRESH, NATIONAL, WT. AVG.



#### SELECT, 114A, 3, SHOULDER CLOD, TRIMMED, 1/4" MAX, WT. AVG., USDA



#### SELECT, 170 GOOSENECK ROUND, 18-33, USDA







#### CHOICE, 168, 3, TOP INSIDE ROUND, 1/4" MAX, WT. AVG., USDA



		-			
	5-YR. AVG	YR. AGO	CURRENT	FORECAST	% CH.
Apr	285.12	283.29	298.61		5.4%
May	319.61	267.73	304.95		13.9%
Jun	247.62	263.69	325.67		23.5%
Jul	239.27	274.24	305.13		11.3%
Aug	262.54	274.78	331.49		20.6%
Sep	246.43	273.83	358.34		30.9%
11-Oct		266.34	353.76		32.8%
20-Oct		264.90	356.05		34.4%
1-Nov		273.26		350.60	28.3%
Oct	246.80	267.57		356.00	33.0%
Nov	245.46	250.86		350.00	39.5%
Dec	233.58	239.99		343.00	42.9%
Jan	248.23	267.39		336.00	25.7%
Feb	251.56	270.30		342.00	26.5%
Mar	265.52	278.55		329.00	18.1%

% CH.

16.7%

33.6%

41.3%

29.0%

27.3%

18.0% 17.2%

12.5% 14.6%

14.8%

13.7%

15.7%

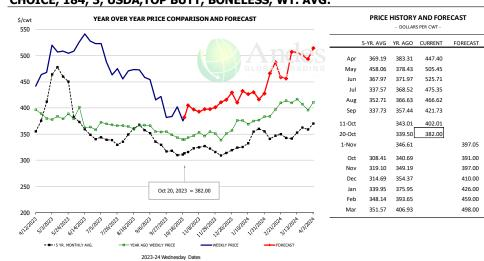
13.3%

16.6%

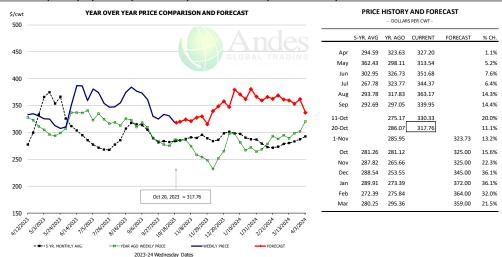
22.4%



2023-24



#### CHOICE, 120, 1, USDA, BRISKET, DECKLE-OFF, BONELESS, WT. AVG.







% CH.

3.5%

9.9%

18.1%

12.4%

20.6%

20.2%

24.1%

24.5%

23.9%

30.4%

21.0%

367.14 15.0%

383.00

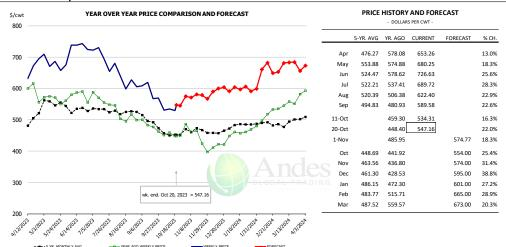
364.00 28.7%

355.00

368.00 18.7%

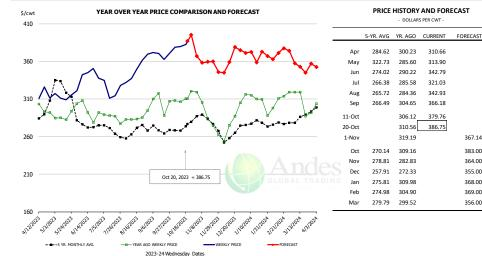
369.00

356.00 18.9%

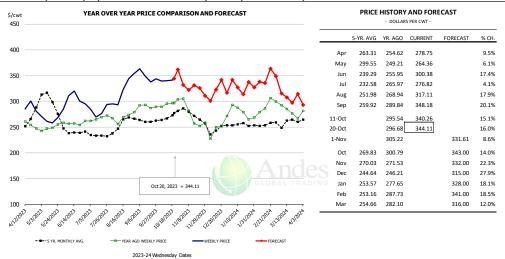




2023-24











% CH.

8.4%

43.3%

65.8%

38.7%

-0.5%

6.6%

9.8%

13.7%

0.8%

17.4%

18.4%

19.0%

14 1%

3.3%

10.6%

4.2%

-2.0%

616.46

629.00

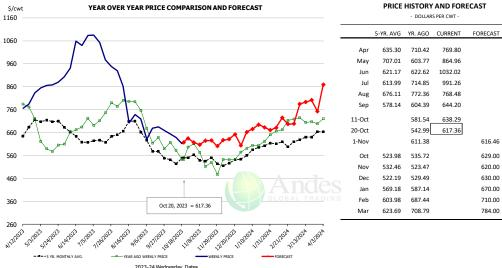
620.00

630.00

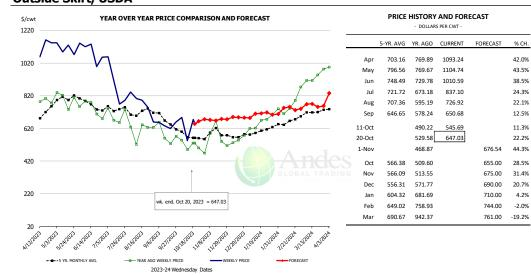
670.00

710.00

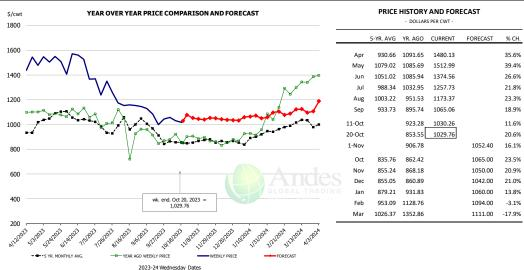
784.00



### **Outside Skirt, USDA**



#### **Outside Skirt, Peeled, USDA**







### **Broiler Market - Supply Situation & Outlook**

### **Weekly Broiler Production Statistics**

Source: USDA

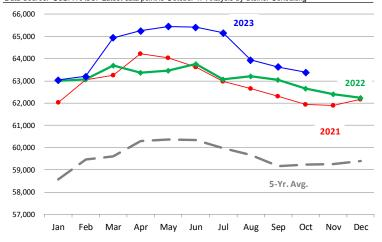
Jource. OJDA		Slaughter		Dressed Wt		Production RTC	
		(million hd)	% CH.	LBS	% CH.	(Million lbs)	% CH.
Year Ago	15-Oct-22	174.4		6.55		868.3	
Last Week	14-Oct-23	166.3	-4.7%	6.55	0.0%	827.7	-4.7%
Prev. Week	7-Oct-23	170.2		6.52		843.5	
Last Week	14-Oct-23	166.3	-2.3%	6.55	0.5%	827.7	-1.9%
YTD Last Year	15-Oct-22	6,829		6.12		33,089	
YTD This Year	14-Oct-23	6,825	0.0%	6.38	4.2%	33,053	-0.1%
Quarterly Hist	ory + Forecast	S					
Q1 2022		2,295		4.87		11,170	
Q2 2022		2,328		4.84		11,279	
Q3 2022		2,428		4.90		11,896	
Q4 2022		2,380		4.98		11,861	
Annual		9,431	Y/Y % CH.	4.90	Y/Y % CH.	46,206	Y/Y % CH.
01 2022		2 251	2 50/	4.01	0.00/	11 540	2 40/
Q1 2023		2,351	2.5%	4.91	0.9%	11,549	3.4%
Q2 2023		2,346	0.8%	4.92	1.6%	11,545	2.4%
Q3 2023		2,366	-2.5%	4.94	0.8%	11,688	-1.8%
Q4 2023		2,309	-3.0%	4.95	-0.7%	11,428	-3.7%
Annual		9,371	-0.6%	4.93	0.7%	46,209	0.0%
Q1 2024		2,375	1.0%	4.90	-0.2%	11,636	0.8%
Q2 2024		2,374	1.2%	4.93	0.2%	11,703	1.4%
Q3 2024		2,428	2.6%	4.97	0.6%	12,065	3.2%
Q4 2024		2,369	2.6%	4.94	-0.2%	11,702	2.4%
Annual		9,545	1.8%	4.94	0.1%	47,105	1.9%





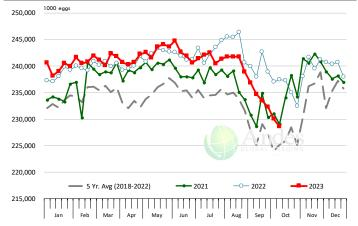
#### LAYERS ON 1ST OF MONTH: BROILER TYPE HATCHING. '000 Head

Data Source: USDA-NASS. Latest data point is October 1. Analysis by Steiner Consulting

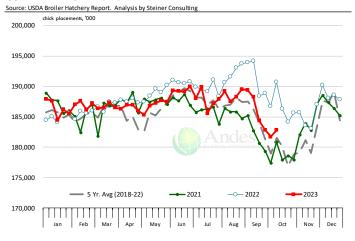


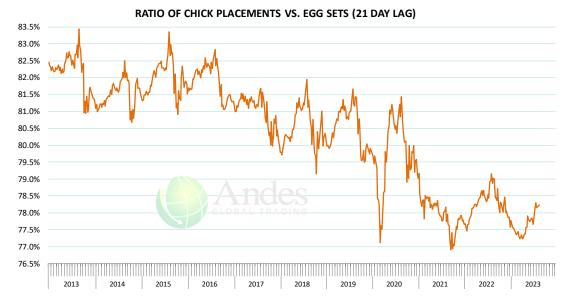
#### US WEEKLY BROILER EGG SETS

Source: USDA Broiler Hatchery Report



#### US WEEKLY BROILER CHICK PLACEMENT

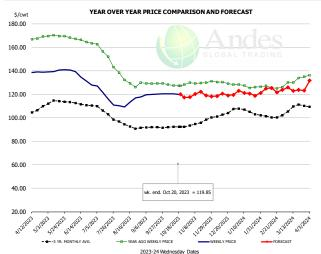








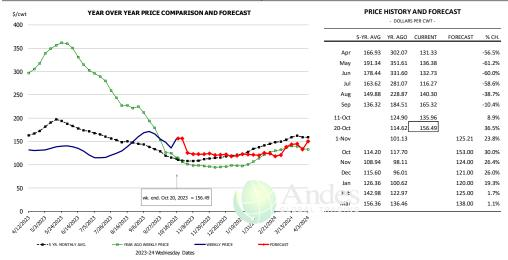
#### **BROILER, NATIONAL WHOLE BIRD PRICE, USDA**



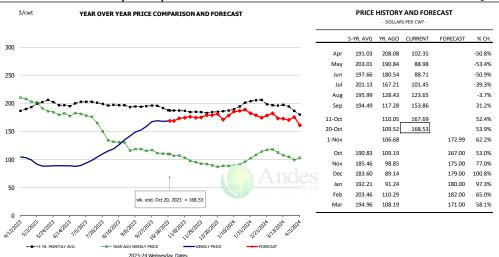
	5-YR. AVG	YR. AGO	CURRENT	FORECAST	% CH.
	5-TR. AVG	TR. AGO	CORRENT	FURECAST	70 CH.
Apr	106.15	166.92	140.15		-16.0%
May	113.43	169.67	139.86		-17.6%
Jun	111.87	165.83	134.65		-18.8%
Jul	105.72	153.52	118.88		-22.6%
Aug	94.02	131.46	112.42		-14.5%
Sep	90.78	124.65	119.52		-4.1%
11-Oct		127.42	120.36		-5.5%
20-Oct		127.16	119.85		-5.7%
1-Nov		129.91		117.51	-9.5%
Oct	91.00	121.94		120.00	-1.6%
Nov	94.51	124.64		119.00	-4.5%
Dec	101.04	123.65		119.00	-3.8%
Jan	104.99	121.83		122.00	0.1%
Feb	100.18	121.69		123.00	1.1%
Mar	107.95	129.98		124.00	-4.6%

DRICE HISTORY AND EORECAST

#### N.E. BROILER BREAST BONELESS-SKINLESS, USDA



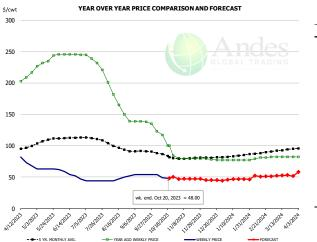
#### N.E. BROILER WINGS, USDA, WT.AVG.







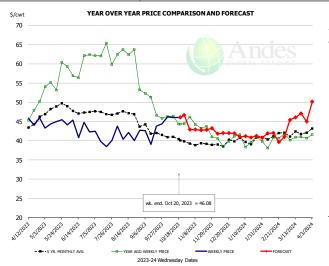
#### NE BONELESS BREAST BROILER WHITE TRIM MEAT, UNDER 15%, FRESH



2023-24

- DOLLARS PER CWT -							
	5-YR. AVG	YR. AGO	CURRENT	FORECAST	% CH		
Apr	96.28	206.25	76.25		-63.0%		
May	107.80	234.50	62.80		-73.29		
Jun	112.17	245.80	53.00		-78.49		
Jul	111.17	234.25	44.00		-81.29		
Aug	97.40	167.40	47.40		-71.79		
Sep	91.07	137.75	54.00		-60.8%		
11-Oct		117.00	49.00		-58.19		
20-Oct		100.00	48.00		-52.0%		
1-Nov		80.00		46.84	-41.5%		
Oct	84.60	106.00		50.00	-52.8%		
Nov	79.69	79.20		47.00	-40.79		
Dec	81.15	77.75		45.00	-42.19		
Jan	83.48	77.00		46.00	-40.3%		
Feb	87.80	79.50		52.00	-34.6%		
Mar	92.84	82.00		52.00	-36.6%		

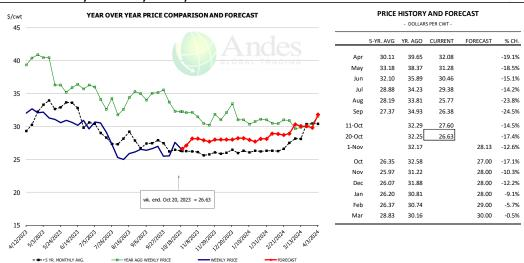
#### N.E. Broiler Drumsticks, USDA



	PRICE HISTORY AND FORECAST - DOLLARS PER CWT -									
	5-YR. AVG	YR. AGO	CURRENT	FORECAST	% CH.					
Apr	44.03	46.88	44.36		-5.4%					
May	48.45	55.70	44.52		-20.1%					
Jun	47.89	59.42	43.48		-26.8%					
Jul	47.21	62.36	40.19		-35.6%					
Aug	46.84	61.10	41.58		-31.9%					
Sep	42.60	49.02	42.52		-13.2%					
11-Oct		46.39	46.05		-0.7%					
20-Oct		44.34	46.08		3.9%					
1-Nov		46.16		42.88	-7.1%					
Oct	40.70	45.36		46.00	1.4%					
Nov	39.02	43.69		43.00	-1.6%					
Dec	39.31	40.03		42.00	4.9%					
Jan	39.95	40.15		41.00	2.1%					
Feb	41.11	39.88		42.00	5.3%					
Mar	41.82	40.91		45.00	10.0%					

#### MSC 15-20%, National, Fresh, USDA

2023-24 W

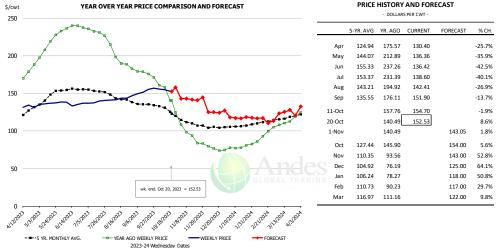




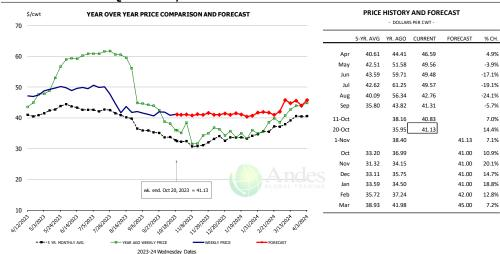


#### **B/S BROILER THIGHS, USDA**

PRICE HISTORY AND FORECAST



#### **N.E. BROILER LEG QUARTERS, USDA**











### **Turkey Market - Supply Situation & Outlook**

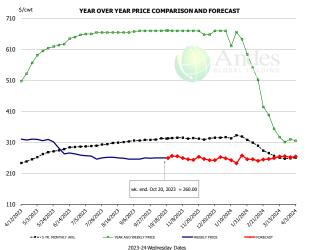
### **Weekly Turkey Production Statistics**

Source: USDA							
		Slaughter		Dressed Wt		Production RTC	
		(million hd)	% CH.	LBS	% CH.	(Million lbs)	% CH.
Year Ago	15-Oct-22	4.417		29.83		106.0	
Last Week	14-Oct-23	4.246	-3.9%	30.25	1.4%	103.3	-2.6%
Prev. Week	7-Oct-23	3.747		31.98		96.4	
Last Week	14-Oct-23	4.246	13.3%	30.25	-5.4%	103.3	7.2%
YTD Last Year	15-Oct-22	151.7		30.23		3,820	
YTD This Year	14-Oct-23	158.2	4.3%	31.29	3.5%	3,986	4.4%
Quarterly Hist	<mark>ory + Forecast</mark>	S					
Q1 2022		51,920		26.46		1,374	
Q2 2022		51,375		24.82		1,275	
Q3 2022		51,562		24.51		1,264	
Q4 2022		53,368		24.54		1,310	
Annual		208,225	Y/Y % CH.	25.08	Y/Y % CH.	5,222	Y/Y % CH.
Q1 2023		51,957	0.1%	25.95	-1.9%	1,348	-1.8%
Q2 2023		54,878	6.8%	25.70	3.5%	1,410	10.6%
Q3 2023		54,056	4.8%	25.00	2.0%	1,351	6.9%
Q4 2023		56,570	6.0%	25.08	2.2%	1,419	8.3%
Annual		217,461	4.4%	25.43	1.4%	5,529	5.9%
Q1 2024		52,892	1.8%	26.13	0.7%	1,382	2.5%
Q2 2024		55,646	1.4%	25.91	0.8%	1,442	2.2%
Q3 2024		55,463	2.6%	25.17	0.7%	1,396	3.3%
Q4 2024		57,755	2.1%	25.26	0.7%	1,459	2.8%
Annual		221,757	2.0%	25.62	0.7%	5,679	2.7%
		,				2,212	



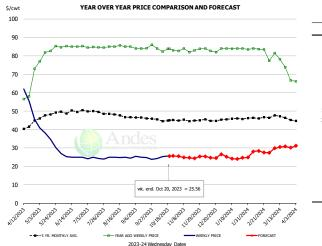


#### BONELESS-SKINLESS TURKEY BREAST, TOM, FRESH, USDA



- DOLLARS PER CWT -										
	5-YR. AVG YR. AGO CURRENT FORECAST %									
Apr	243.81	515.46	318.21		-38.3%					
May	273.47	607.23	311.79		-48.7%					
Jun	291.47	640.36	272.65		-57.4%					
Jul	299.39	662.51	262.10		-60.4%					
Aug	308.02	665.00	259.79		-60.9%					
Sep	316.47	669.38	257.90		-61.5%					
11-Oct		670.00	260.00		-61.2%					
20-Oct		670.38	260.00		-61.2%					
1-Nov		670.00		265.34	-60.4%					
Oct	322.19	670.10		260.00	-61.2%					
Nov	323.96	670.00		260.00	-61.2%					
Dec	322.57	664.00		255.00	-61.6%					
Jan	328.03	649.89		255.00	-60.8%					
Feb	302.70	520.33		260.00	-50.0%					
Mar	264.00	342.00		260.00	-24.0%					

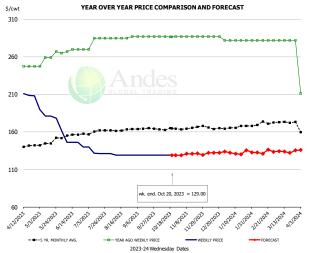
#### Mech. Sep. Turkey-Fresh, USDA, WT.AVG.



	- DOLLARS PER CWT -									
	5-YR. AVG	YR. AGO	CURRENT	FORECAST	% CH.					
Apr	41.36	60.21	57.30		-4.8%					
May	47.76	81.62	34.21		-58.1%					
Jun	49.56	85.02	25.07		-70.5%					
Jul	49.76	84.56	24.37		-71.2%					
Aug	47.77	85.11	24.84		-70.8%					
Sep	46.28	84.46	24.75		-70.7%					
11-Oct		82.33	25.33		-69.2%					
20-Oct		83.82	25.56		-69.5%					
1-Nov		82.57		25.46	-69.2%					
Oct	45.05	83.29		25.00	-70.0%					
Nov	44.93	83.08		25.00	-69.9%					
Dec	45.04	83.15		25.00	-69.9%					
Jan	45.73	83.92		25.00	-70.2%					
Feb	46.28	83.61		28.00	-66.5%					
Mar	46.58	75.46		30.00	-60.2%					

PRICE HISTORY AND EORECAST

#### TURKEY MEAT - SCAPULA, FROZEN, USDA, WT.AVG.



		- DOLLAR	S PER CWT -		
	5-YR. AVG	YR. AGO	CURRENT	FORECAST	% CH.
Apr	140.61	247.06	209.61		-15.2%
May	145.91	258.10	178.29		-30.9%
Jun	155.08	268.40	144.50		-46.2%
Jul	160.33	281.25	133.38		-52.6%
Aug	162.10	285.40	129.40		-54.7%
Sep	164.08	287.00	129.00		-55.1%
11-Oct		287.00	129.00		-55.1%
20-Oct		286.33	129.00		-54.9%
1-Nov		287.00		128.81	-55.1%
Oct	163.84	286.83		113.00	-60.6%
Nov	164.88	287.00		130.00	-54.7%
Dec	165.70	285.75		132.00	-53.8%
Jan	166.45	282.00		132.00	-53.2%
Feb	170.49	282.00		134.00	-52.5%
Mar	172.79	282.00		134.00	-52.5%

PRICE HISTORY AND FORECAST





% CH.

-20.7%

-31.7%

-32.3%

-38.5%

-40.7%

-40.7%

-39.1%

-38.7%

-36.1%

-39.2%

-36.4%

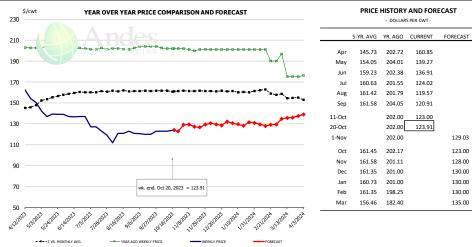
-35.3%

-35.3%

-34.4%

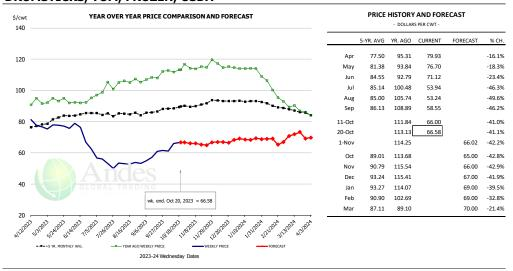
-26.0%

#### TURKEY THIGH, FRESH, USDA



#### DRUMSTICKS, TOM, FROZEN, USDA

2023-24 Wednesday Da

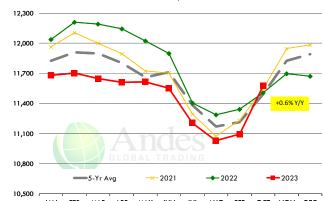






### **Special Monthly Update - Cattle on Feed**

U.S. ALL CATTLE ON FEED: 1,000+ CAPACITY FEEDLOTS									
Source: USDA/NASS. Analyst Estimates from Urner Barry									
	Number, Thousand Head			Current Year as % of Year Prior					
	2021	2022	2023	Actual	Estimates	Difference			
Placed on Feed During Sep	2,163	2,080	2,206	106.1	101.6	4.5			
Fed Cattle Marketed in Sep	1,789	1,860	1,663	89.4	90.2	-0.8			
On Feed October 1	11,550	11,509	11,580	100.6	99.8	0.8			

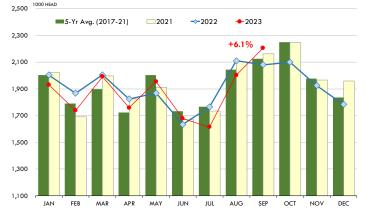


MONTHLY FED CATTLE INVENTORIES, +1000 HEAD CAPACITY FEEDLOTS

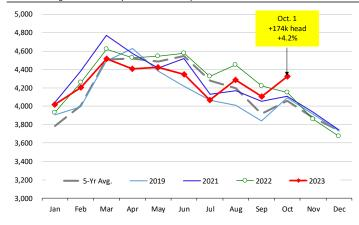
JAN FEB MAR APR MAY JUN JUL AUG SEP OCT NOV DEC

#### PLACEMENTS OF CATTLE ON FEED, +1000 CAPACITY FEEDLOTS

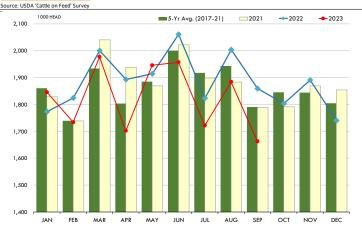
Source: USDA 'Cattle on Feed' Survey



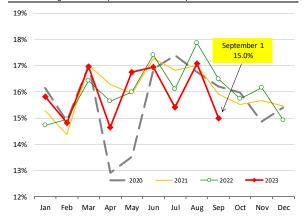
#### INVENTORY OF CATTLE THAT HAVE BEEN ON FEED FOR 120 DAYS OR MORE Calcuated using the USDA Monthly "Cattle on Feed" Report



#### **CATTLE MARKETINGS**, +1000 CAPACITY FEEDLOTS



#### FEEDLOT TURN-OVER RATE (MARKETINGS VS. INVENTORY) Calcuated using USDA Monthly "Cattle on Feed" Survey Data



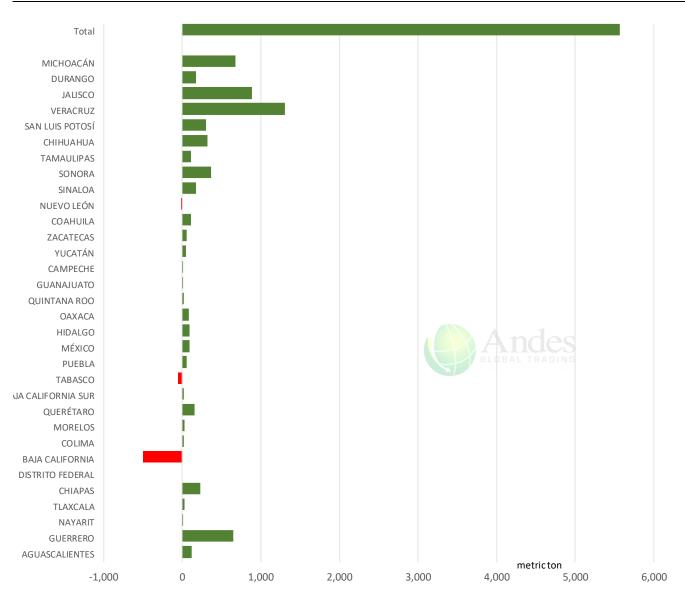




### **Mexico Beef Production**

### CONTRIBUTION TO YEAR/YEAR CHANGE IN MEXICO BEEF PRODUCTION

METRIC TON. September 2023 VS. September 2022







### **Mexico Pork Prices**

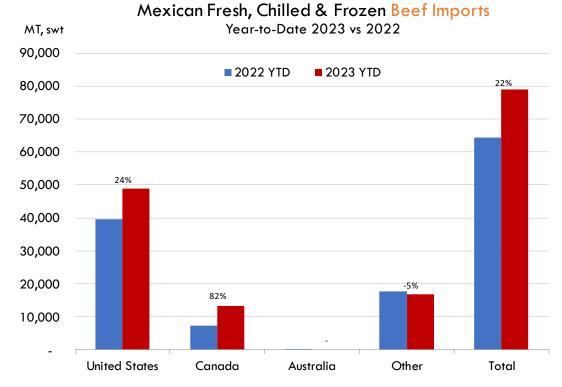


10/20/2023         Ultimo         Anterior         Cambio         Ultimo         Anterior         Cambio           Peso/1USD         18.24         18.09         18.24         18.09         18.24         18.09           Pie LAB Rastro         USD/KG         USD/KG         USD/KG         USD/KG         USD/KG         0.03         2.99         3.01         -0.02           Cabeza de lomo         4.28         4.31         -0.04         4.52         4.34         0.18           Capote         3.65         3.68         -0.03         3.26         3.29         -0.03           Carrillera         4.00         4.09         -0.09         4.82         4.86         -0.04           Chemis         C         -0.02         2.17         2.18         -0.02         Entrecot americano         3.67         3.54         0.14         3.93         3.97         -0.03           Espaliato         3.18         3.15         -0.02         2.17         2.18         -0.02         Entrecot americano         3.67         3.54         0.14         3.93         3.97         -0.03           Espaliato         0.12         1.15         0.07         5.53         0.07         -0.02         2.17	W/E:	Distrito Feo	deral y Zona Me	tropolitana		Nuevo Leon	
USD/KG         USD/KG         USD/KG         USD/KG         USD/KG         USD/KG           Carne en Canal         2.96         2.93         0.03         2.99         3.01         -0.02           Cabeza         1.62         2.05         -0.43         1.80         1.81         -0.01           Cabeza de lomo         4.28         4.31         -0.04         4.52         4.34         0.18           Capote         3.65         3.68         -0.03         3.26         3.29         -0.03           Carrillera         4.00         4.09         -0.09         4.82         4.86         -0.04           Chuleta ahumada         3.43         3.51         -0.08         4.41         4.45         -0.04           Codillo         2.30         2.32         -0.02         2.17         2.18         -0.02           Entrecot americano         3.67         3.54         0.14         3.93         3.97         -0.03           Espladilla         3.13         3.15         -0.03         1.22         1.15         0.07           Filete         4.91         4.84         0.07         2.14         2.16         -0.02           Hueso         0.42         0.41	10/20/2023	Ultimo	Anterior	Cambio	Ultimo	Anterior	Cambio
USD/KG         USD/KG         USD/KG         USD/KG         USD/KG         USD/KG           Carne en Canal         2.96         2.93         0.03         2.99         3.01         -0.02           Cabeza         1.62         2.05         -0.43         1.80         1.81         -0.01           Cabeza de lomo         4.28         4.31         -0.04         4.52         4.34         0.18           Capote         3.65         3.68         -0.03         3.26         3.29         -0.03           Carrillera         4.00         4.09         -0.09         4.82         4.86         -0.04           Chuleta ahumada         3.43         3.51         -0.08         4.41         4.45         -0.04           Codillo         2.30         2.32         -0.02         2.17         2.18         -0.02           Entrecot americano         3.67         3.54         0.14         3.93         3.97         -0.03           Espladilla         3.13         3.15         -0.03         1.22         1.15         0.07           Filete         4.91         4.84         0.07         2.14         2.16         -0.02           Hueso         0.42         0.41		19.24	19.00		10.24	19.00	
Pie LAB Rastro       Carne en Canal       2.96       2.93       0.03       2.99       3.01       -0.02         Cabeza       1.62       2.05       -0.43       1.80       1.81       -0.01         Cabeza de lomo       4.28       4.31       -0.04       4.52       4.34       -0.03         Capote       3.65       3.68       -0.03       3.26       3.29       -0.03         Carolte       3.65       3.68       -0.09       4.82       4.86       -0.04         Chemis       -       -       -       -       -       -         Chuleta ahumada       3.43       3.51       -0.08       4.41       4.45       -0.04         Codillo       2.30       2.32       -0.02       2.30       2.38       -0.07         Cuero       2.06       2.07       -0.02       2.17       2.18       -0.02         Espinazo       3.13       3.15       -0.03       3.43       3.45       -0.03         Espinazo       1.15       1.77       -0.01       2.14       2.16       -0.02         Grasa       1.75       1.77       -0.01       2.14       2.16       -0.03         Lengua <td< td=""><td>Peso / 105D</td><td>18.24</td><td>18.09</td><td></td><td>18.24</td><td>18.09</td><td></td></td<>	Peso / 105D	18.24	18.09		18.24	18.09	
Pie LAB Rastro       Carne en Canal       2.96       2.93       0.03       2.99       3.01       -0.02         Cabeza       1.62       2.05       -0.43       1.80       1.81       -0.01         Cabeza de lomo       4.28       4.31       -0.04       4.52       4.34       -0.03         Capote       3.65       3.68       -0.03       3.26       3.29       -0.03         Carolte       3.65       3.68       -0.09       4.82       4.86       -0.04         Chemis       -       -       -       -       -       -         Chuleta ahumada       3.43       3.51       -0.08       4.41       4.45       -0.04         Codillo       2.30       2.32       -0.02       2.30       2.38       -0.07         Cuero       2.06       2.07       -0.02       2.17       2.18       -0.02         Espinazo       3.13       3.15       -0.03       3.43       3.45       -0.03         Espinazo       1.15       1.77       -0.01       2.14       2.16       -0.02         Grasa       1.75       1.77       -0.01       2.14       2.16       -0.03         Lengua <td< td=""><td></td><td>USD/KG</td><td>USD/KG</td><td></td><td>USD/KG</td><td>USD/KG</td><td></td></td<>		USD/KG	USD/KG		USD/KG	USD/KG	
Cabeza         1.62         2.05         -0.43         1.80         1.81         -0.01           Cabeza de lomo         4.28         4.31         -0.04         4.52         4.34         0.18           Capote         3.65         3.68         -0.03         4.26         3.29         -0.03           Carrillera         4.00         4.09         -0.09         4.82         4.86         -0.04           Chemis         -	Pie LAB Rastro	,					
Cabeza de lomo         4.28         4.31         -0.04         4.52         4.34         0.18           Capote         3.65         3.68         -0.03         3.26         3.29         -0.03           Carrillera         4.00         4.09         -0.09         4.82         4.86         -0.04           Chemis         -	Carne en Canal	2.96	2.93	0.03	2.99	3.01	-0.02
Capote         3.65         3.68         -0.03         3.26         3.29         -0.03           Carrillera         4.00         4.09         -0.09         4.82         4.86         -0.04           Chemis         -         0.03         -         -         -         0.04         -         -         -         -         -         -         0.04         -         -         0.04         -         -         0.04         -         0.04         -         0.03         -         -         0.03         -         0.03         -         0.03         -         0.03         -         0.03         -         0.03         -         0.03         -         0.03         -         0.03         -         0.03         -         0.03         -         0.03         -         0.03         -         0.03         -         0.03         -         0.03         -         0.03         -	Cabeza	1.62	2.05	-0.43	1.80	1.81	-0.01
Capote         3.65         3.68         -0.03         3.26         3.29         -0.03           Carrillera         4.00         4.09         -0.09         4.82         4.86         -0.04           Chemis         -         0.03         -         -         -         0.04         -         -         -         -         -         -         0.04         -         -         0.04         -         -         0.04         -         0.04         -         0.03         -         -         0.03         -         0.03         -         0.03         -         0.03         -         0.03         -         0.03         -         0.03         -         0.03         -         0.03         -         0.03         -         0.03         -         0.03         -         0.03         -         0.03         -         0.03         -         0.03         -         0.03         -	Cabeza de Iomo	4.28	4.31	-0.04	4.52		0.18
Carrillera       4.00       4.09       -0.09       4.82       4.86       -0.04         Chueta ahumada       3.43       3.51       -0.08       4.41       4.45       -0.04         Codillo       2.30       2.32       -0.02       2.30       2.38       -0.07         Cuero       2.06       2.07       -0.02       2.17       2.18       -0.02         Entrecot americano       3.67       3.54       0.14       3.93       3.97       -0.03         Espaldilla       3.18       3.26       -0.08       3.43       3.45       -0.02         Filete       4.91       4.84       0.07       -0.03       1.22       1.15       0.07         Filete       4.91       4.84       0.07       2.14       2.16       -0.02         Hueso       0.42       0.41       0.01       0.29       0.29       0.00         Hueso americano       1.95       1.93       0.01       2.69       2.75       -0.05         Jamón       4.28       4.34       -0.06       -       -       -       -         Jamán       2.60       2.74       0.13       2.69       2.75       -0.06         Matec	Capote	3.65		-0.03	3.26	3.29	
Chemis         Chuleta ahumada         3.43         3.51         -0.08         4.41         4.45         -0.04           Codillo         2.30         2.32         -0.02         2.30         2.38         -0.07           Cuero         2.06         2.07         -0.02         2.17         2.18         -0.02           Entrecot americano         3.67         3.54         0.14         3.93         3.97         -0.03           Espaldilla         3.18         3.26         -0.08         3.43         3.45         -0.03           Espinazo         3.13         3.15         -0.03         1.22         1.15         0.07           Filete         4.91         4.84         0.07         2.14         2.16         -0.02           Hueso americano         1.95         1.93         0.01         2.29         0.29 <td< td=""><td></td><td>4.00</td><td></td><td>-0.09</td><td>4.82</td><td>4.86</td><td></td></td<>		4.00		-0.09	4.82	4.86	
Chuleta ahumada       3.43       3.51       -0.08       4.41       4.45       -0.04         Codillo       2.30       2.32       -0.02       2.30       2.38       -0.07         Cuero       2.06       2.07       -0.02       2.17       2.18       -0.02         Entrecot americano       3.67       3.54       0.14       3.93       3.97       -0.03         Espalalilla       3.18       3.26       -0.03       3.43       3.45       -0.03         Filete       4.91       4.84       0.07       2.14       2.16       -0.02         Grasa       1.75       1.77       -0.01       2.14       2.16       -0.02         Hueso       0.42       0.41       0.01       0.29       0.29       0.00         Hueso americano       1.95       1.93       0.01       -       -       -         Jamón       4.28       4.31       -0.04       5.70       5.53       0.17         Manteca en lata       2.14       2.13       0.01       2.69       2.75       -0.06         Mascara       2.36       2.38       -0.02       -       -       -       -         Papada       2.60<	<ul> <li>A second sec second second sec</li></ul>						
Cuero         2.06         2.07         -0.02         2.17         2.18         -0.02           Entrecot americano         3.67         3.54         0.14         3.93         3.97         -0.03           Espaldilla         3.18         3.26         -0.08         3.43         3.45         -0.03           Espinazo         3.13         3.15         -0.03         1.22         1.15         0.07           Filete         4.91         4.84         0.07         2.14         2.16         -0.02           Grasa         1.75         1.77         -0.01         2.14         2.16         -0.02           Hueso         0.42         0.41         0.01         0.29         0.29         0.02           Jamón         4.28         4.34         -0.06         -         -         -         -           Jamón         4.28         4.31         -0.04         5.70         5.53         0.17           Manteca en lata         2.14         2.13         0.01         2.69         2.75         -0.06           Manteca en tambo         2.00         2.18         -0.13         2.82         2.85         -0.02           Papada         2.60	and the second	3.43	3.51	-0.08	4.41	4.45	-0.04
Cuero         2.06         2.07         -0.02         2.17         2.18         -0.02           Entrecot americano         3.67         3.54         0.14         3.93         3.97         -0.03           Espaidilla         3.18         3.26         -0.08         3.43         3.45         -0.03           Espinazo         3.13         3.15         -0.03         1.22         1.15         0.07           Filete         4.91         4.84         0.07         2.14         2.16         -0.02           Grasa         1.75         1.77         -0.01         0.29         0.29         0.02           Hueso americano         1.95         1.93         0.01         -         -         -           Jamón         4.28         4.34         -0.06         -         -         -         -           Lengua         2.88         2.87         0.00         3.73         3.76         -0.03           Lomo         4.28         4.31         -0.04         5.70         5.53         0.17           Manteca en lata         2.14         2.13         0.01         2.69         2.75         -0.06           Mascara         2.36         2.38 <td>Codillo</td> <td>2.30</td> <td>2.32</td> <td>-0.02</td> <td>2.30</td> <td>2.38</td> <td>-0.07</td>	Codillo	2.30	2.32	-0.02	2.30	2.38	-0.07
Espaldilla3.183.26-0.083.433.45-0.03Espinazo3.133.15-0.031.221.150.07Filete4.914.840.072.142.16-0.02Grasa1.751.77-0.012.142.16-0.02Hueso0.420.410.010.290.290.00Hueso americano1.951.930.01Jamón4.284.34-0.06Lengua2.882.870.003.733.76-0.03Lomo4.284.31-0.045.705.530.17Manteca en lata2.142.130.012.692.75-0.06Manteca en tambo2.002.18-0.132.822.85-0.02Papada2.602.74-0.132.822.85-0.02Patas1.481.49-0.01Pernil3.373.40-0.033.093.15-0.05Pulpa de espaldilla3.653.68-0.034.224.26-0.04Retazo2.602.74-0.132.524.26-0.04Retazo de cabeza2.692.85-0.16Sesos5.484.980.51Tocino4.824.86-0.045.295.61-0.32-Varilla0.410.44-0.03-<	Cuero	2.06	2.07	-0.02	2.17	2.18	-0.02
Espaldilla3.183.26-0.083.433.45-0.03Espinazo3.133.15-0.031.221.150.07Filete4.914.840.072.142.16-0.02Grasa1.751.77-0.012.142.16-0.02Hueso0.420.410.010.290.290.00Hueso americano1.951.930.01Jamón4.284.34-0.06Lengua2.882.870.003.733.76-0.03Lomo4.284.31-0.045.705.530.17Manteca en lata2.142.130.012.692.75-0.06Manteca en tambo2.002.18-0.132.822.85-0.02Papada2.602.74-0.132.822.85-0.02Patas1.481.49-0.01Pernil3.373.40-0.033.093.15-0.05Pulpa de espaldilla3.653.68-0.034.224.26-0.04Retazo2.602.74-0.132.824.26-0.04Retazo de cabeza2.692.85-0.16Sesos5.484.980.51Tocino4.824.86-0.045.295.61-0.32-Varilla0.410.44-0.03-<	Entrecot americano	3.67	3.54	0.14	3.93	3.97	-0.03
Espinazo3.133.15-0.031.221.150.07Filete4.914.840.071.001.001.001.001.00Grasa1.751.77-0.012.142.16-0.021.00Hueso0.420.410.010.290.290.00Hueso americano1.951.930.011.151.77-0.06Lengua2.882.870.003.733.76-0.03Lomo4.284.31-0.045.705.530.17Manteca en lata2.142.130.012.692.75-0.06Manteca en tambo2.002.18-0.182.692.75-0.06Mascara2.362.38-0.02Papada2.602.74-0.132.822.85-0.02Patas1.481.49-0.01Pernil3.373.40-0.033.093.15-0.05Pulpa de espaldilla3.653.68-0.034.224.26-0.04Retazo2.602.74-0.13Retazo de cabeza2.692.85-0.05Sesos5.484.980.51Tocino4.824.86-0.045.295.61-0.32Varilla0.410.44-0.03	Espaldilla	3.18		-0.08	3.43	3.45	
Filete4.914.840.07Construction to the construction of		3.13		-0.03	1.22	<b>C</b> 91.15	0.07
Grasa1.751.77-0.012.142.16-0.02Hueso0.420.410.010.290.290.00Hueso americano1.951.930.01Jamón4.284.34-0.06Lengua2.882.870.003.733.76-0.03Lomo4.284.31-0.045.705.530.17Manteca en lata2.142.130.012.692.75-0.06Manteca en tambo2.002.18-0.182.692.75-0.06Mascara2.362.38-0.02Papada2.602.74-0.132.822.85-0.02Patas1.481.49-0.01Pecho4.174.20-0.033.093.15-0.05Pulpa de espaldilla3.653.68-0.034.224.26-0.04Retazo2.692.74-0.13Sesos5.484.980.51Tocino4.824.86-0.045.295.61-0.32Varilla0.410.44-0.03	the second se						
Hueso0.420.410.010.290.290.00Hueso americano1.951.930.01Jamón4.284.34-0.06Lengua2.882.870.003.733.76-0.03Lomo4.284.31-0.045.705.530.17Manteca en lata2.142.130.012.692.75-0.06Manteca en tambo2.002.18-0.182.692.75-0.06Mascara2.362.38-0.02Papada2.602.74-0.132.822.85-0.02Patas1.481.49-0.01Pecho4.174.20-0.03Pulpa de espaldilla3.653.68-0.034.224.26-0.04Retazo2.602.74-0.13Sesos5.484.980.51Tocino4.824.86-0.045.295.61-0.32Varilla0.410.44-0.03	<ul> <li>A second sec second second sec</li></ul>	1.75			2.14	2.16	-0.02
Hueso americano1.951.930.01Jamón4.284.34-0.06Lengua2.882.870.003.733.76-0.03Lomo4.284.31-0.045.705.530.17Manteca en lata2.142.130.012.692.75-0.06Manteca en tambo2.002.18-0.122.692.75-0.06Mascara2.362.38-0.02Papada2.602.74-0.132.822.85-0.02Patas1.481.49-0.01Pecho4.174.20-0.033.093.15-0.05Pulpa de espaldilla3.653.68-0.034.224.26-0.04Retazo2.602.74-0.13Sesos5.484.980.51Tocino4.824.86-0.045.295.61-0.32Varilla0.410.44-0.03							
Jamón4.284.34-0.06Lengua2.882.870.003.733.76-0.03Lomo4.284.31-0.045.705.530.17Manteca en lata2.142.130.012.692.75-0.06Manteca en tambo2.002.18-0.182.692.75-0.06Mascara2.362.38-0.02Papada2.602.74-0.132.822.85-0.02Patas1.481.49-0.01Pecho4.174.20-0.03Pernil3.373.40-0.033.093.15-0.05Pulpa de espaldilla3.653.68-0.034.224.26-0.04Sesos5.484.980.51Tocino4.824.86-0.045.295.61-0.32Varilla0.410.44-0.03	Hueso americano	1.95	1.93	0.01			
Lengua2.882.870.003.733.76-0.03Lomo4.284.31-0.045.705.530.17Manteca en lata2.142.130.012.692.75-0.06Manteca en tambo2.002.18-0.182.692.75-0.06Mascara2.362.38-0.02Papada2.602.74-0.132.822.85-0.02Patas1.481.49-0.01Pecho4.174.20-0.033.093.15-0.05Pulpa de espaldilla3.653.68-0.034.224.26-0.04Retazo2.692.85-0.13Sesos5.484.980.51Tocino4.824.86-0.045.295.61-0.32Varilla0.410.44-0.03							
Lomo4.284.31-0.045.705.530.17Manteca en lata2.142.130.012.692.75-0.06Manteca en tambo2.002.18-0.182.692.75-0.06Mascara2.362.38-0.02Papada2.602.74-0.132.822.85-0.02Patas1.481.49-0.01Pecho4.174.20-0.03Pernil3.373.40-0.033.093.15-0.05Pulpa de espaldilla3.653.68-0.034.224.26-0.04Retazo2.692.85-0.16Sesos5.484.980.51Tocino4.824.86-0.045.295.61-0.32Varilla0.410.44-0.03					3.73	3.76	-0.03
Manteca en tambo2.002.18-0.182.692.75-0.06Mascara2.362.38-0.02		4.28	4.31	-0.04	5.70	5.53	0.17
Manteca en tambo2.002.18-0.182.692.75-0.06Mascara2.362.38-0.02	Manteca en lata	2.14	2.13	0.01	2.69	2.75	-0.06
Mascara2.362.38-0.02Papada2.602.74-0.132.822.85-0.02Patas1.481.49-0.01-0.03-0.03-0.03-0.05Pecho4.174.20-0.033.093.15-0.05Pulpa de espaldilla3.653.68-0.034.224.26-0.04Retazo2.602.74-0.13-0.13-0.04-0.04Retazo de cabeza2.692.85-0.16-0.16-0.16-0.13Sesos5.484.980.51-0.02-0.02-0.02Yarilla0.410.44-0.03-0.03-0.03-0.03	Manteca en tambo	2.00			2.69	2.75	
Papada2.602.74-0.132.822.85-0.02Patas1.481.49-0.01-0.03-0.03-0.03-0.03-0.03-0.05Pecho4.174.20-0.033.093.15-0.05-0.05Pulpa de espaldilla3.653.68-0.034.224.26-0.04Retazo2.602.74-0.13-0.16-0.04-0.04Sesos5.484.980.51-0.25-0.32-0.32Yarilla0.410.44-0.03-0.03-0.04-0.32	<ul> <li>A second sec second second sec</li></ul>						
Patas1.481.49-0.01Pecho4.174.20-0.03Pernil3.373.40-0.03Pulpa de espaldilla3.653.68-0.03Retazo2.602.74-0.13Retazo de cabeza2.692.85-0.16Sesos5.484.980.51Tocino4.824.86-0.04Varilla0.410.44-0.03	Papada	2.60		-0.13	2.82	2.85	-0.02
Pecho         4.17         4.20         -0.03           Pernil         3.37         3.40         -0.03         3.09         3.15         -0.05           Pulpa de espaldilla         3.65         3.68         -0.03         4.22         4.26         -0.04           Retazo         2.60         2.74         -0.13         -0.16         -0.16         -0.16         -0.16         -0.16         -0.16         -0.16         -0.16         -0.12         -0.16         -0.12 </td <td><ul> <li>A set of the set of</li></ul></td> <td>1.48</td> <td>1.49</td> <td>-0.01</td> <td></td> <td></td> <td></td>	<ul> <li>A set of the set of</li></ul>	1.48	1.49	-0.01			
Pernil         3.37         3.40         -0.03         3.09         3.15         -0.05           Pulpa de espaldilla         3.65         3.68         -0.03         4.22         4.26         -0.04           Retazo         2.60         2.74         -0.13         -0.14         -0.15         -							
Pulpa de espaldilla         3.65         3.68         -0.03         4.22         4.26         -0.04           Retazo         2.60         2.74         -0.13         -					3.09	3.15	-0.05
Retazo       2.60       2.74       -0.13         Retazo de cabeza       2.69       2.85       -0.16         Sesos       5.48       4.98       0.51         Tocino       4.82       4.86       -0.04       5.29       5.61       -0.32         Varilla       0.41       0.44       -0.03       -0.03       -0.13       -0.13	<ul> <li>A second s</li></ul>						
Retazo de cabeza         2.69         2.85         -0.16           Sesos         5.48         4.98         0.51           Tocino         4.82         4.86         -0.04         5.29         5.61         -0.32           Varilla         0.41         0.44         -0.03         -0.03         -0.03         -0.03							
Sesos         5.48         4.98         0.51           Tocino         4.82         4.86         -0.04         5.29         5.61         -0.32           Varilla         0.41         0.44         -0.03         -0.04         -0.03         -0.03							
Tocino         4.82         4.86         -0.04         5.29         5.61         -0.32           Varilla         0.41         0.44         -0.03<							
Varilla 0.41 0.44 -0.03					5.29	5.61	-0.32
	<ul> <li>A second s</li></ul>				Andes	-	
	Fuente: SNIIM				OBAL TRADING		

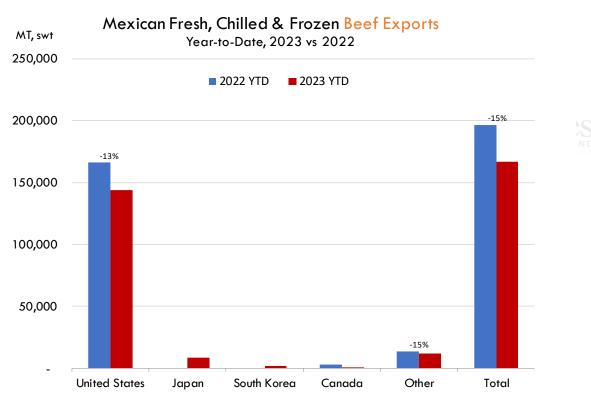


### **Mexico Beef Imports**





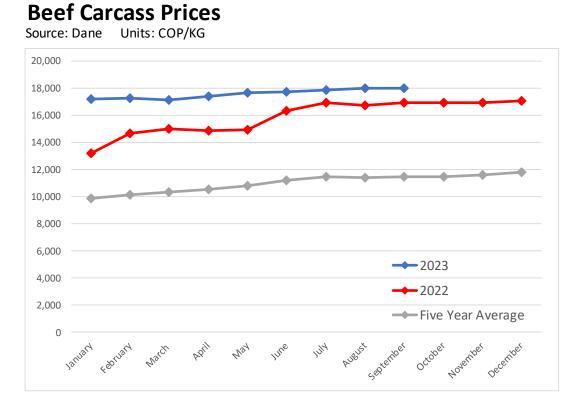
### **Mexico Beef Exports**





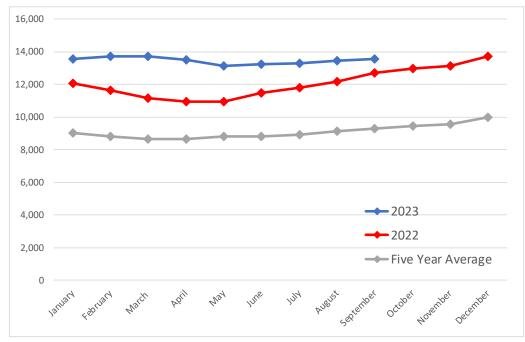


### **Colombia Meat Price Reference**



# **Pork Carcass Prices**

Source: Dane Units: COP/KG







### **Colombia Meat Price Reference**

	9/1/2023	8/1/2023	9/1/2022	M/M % Change	Y/Y % Change
	COP/KG	COP/KG	COP/KG		
Alas de pollo con costillar	8,896	8,948	8,490	-0.6%	4.8%
Alas de pollo sin costillar	10,860	10,821	10,397	0.4%	4.5%
Carne de cerdo en canal	13,566	13,469	12,716	0.7%	6.7%
Carne de cerdo, brazo con hueso	16,757	16,554	15,235	1.2%	10.0%
Carne de cerdo, brazo sin hueso	19,142	19,095	17,790	0.2%	7.6%
Carne de cerdo, cabeza de lomo	18,455	18,561	17,664	-0.6%	4.5%
Carne de cerdo, costilla	19,744	19,507	17,989	1.2%	9.8%
Carne de cerdo, espinazo	11,750	11,579	10,796	1.5%	8.8%
Carne de cerdo, lomo con hueso	18,077	18,159	15,952	-0.5%	13.3%
Carne de cerdo, lomo sin hueso	22,321	22,023	20,091	1.4%	11.1%
Carne de cerdo, pernil con hueso	18,089	17,790	16,244	1.7%	11.4%
Carne de cerdo, pernil sin hueso	20,483	20,251	18,581	1.1%	10.2%
Carne de cerdo, tocineta plancha	20,333	20,333	17,800	0.0%	14.2%
Carne de cerdo, tocino barriga	17,929	17,754	15,779	1.0%	13.6%
Carne de cerdo, tocino papada	16,017	15,870	13,806	0.9%	16.0%
Carne de res en canal	18,011	18,030	16,976	-0.1%	6.1%
Carne de res molida, murillo	20,294	20,397	18,434	-0.5%	10.1%
Carne de res, bola de brazo	27,016	26,790	25,530	0.8%	5.8%
Carne de res, bola de pierna	26,839	26,740	25,392	0.4%	5.7%
Carne de res, bota	26,850	26,992	25,720	-0.5%	4.4%
Carne de res, cadera	27,723	27,720	26,466	0.0%	4.7%
Carne de res, centro de pierna	27,085	27,182	26,224	-0.4%	3.3%
Carne de res, chatas	34,157	34,072	31,518	0.2%	8.4%
Carne de res, cogote	19,423	19,686	18,589	-1.3%	4.5%
Carne de res, costilla	18,736	18,776	17,888	-0.2%	4.7%
Carne de res, falda	22,294	22,243	21,621	0.2%	3.1%
Carne de res, lomo de brazo	24,711	24,802	23,078	-0.4%	7.1%
Carne de res, lomo fino	40,346	40,269	39,021	0.2%	3.4%
Carne de res, morrillo	23,759	23,833	22,112	-0.3%	7.5%
Carne de res, muchacho	27,466	27,521	26,129	-0.2%	5.1%
Carne de res, murillo	21,872	21,844	21,168	0.1%	3.3%
Carne de res, paletero	24,089	24,291	23,136	-0.8%	4.1%
Carne de res, pecho	24,381	24,374	23,247	0.0%	4.9%
Carne de res, punta de anca	33,679	33,863	31,824	-0.5%	5.8%
Carne de res, sobrebarriga	23,811	23,843	22,667	-0.1%	5.0%
Menudencias de pollo	4,199	4,170	3,469	0.7%	21.0%
Muslos de pollo con rabadilla	7,725	FALSE	8,535		-9.5%
Muslos de pollo sin rabadilla	11,570	11,523	11,076	0.4%	4.5%
Pechuga de pollo	13,938	13,869	13,473	0.5%	3.5%
Pierna pernil con rabadilla	8,897	8,986	8,593	-1.0%	3.5%
Pierna pernil sin rabadilla	12,280	12,240	11,414	0.3%	7.6%
Piernas de pollo	11,134	11,198	10,562	-0.6%	5.4%
Pollo entero congelado sin vísceras	9,969	9,847	9,689	1.2%	2.9%
Pollo entero fresco sin vísceras	11,672	11,805	10,716	-1.1%	8.9%
Rabadillas de pollo	4,750	4,400	3,725	8.0%	27.5%





# World Hog Prices Various Styles, Dressed Wt. & Live Wt.

Prices in US\$ Equivalent

		This Week	Prev. Wk.	Year Ago		
		13-Oct-23	6-Oct-23	14-Oct-22		% ch.
US Lean Hog Carcass, IA/MN, (US\$/kg)	carcass wt.	1.63	1.57	2.04	Ŧ	-20%
CAN Hog Carcass (US\$/kg)	carcass wt.	149.41	151.44	167.50	Ļ	-11%
EU-28 Slaughter Pigs, 70-87 kg, (US\$/kg)	carcass wt.	233.38	235.14	198.35	Ť	18%
Denmark Slaughter Pigs, 70-87 kg, (US\$/kg)	carcass wt.	200.87	198.92	178.27	1	13%
Germany Slaughter Pigs, 70-87 kg, (US\$/kg)	carcass wt.	238.64	243.99	202.75	t	18%
Spain Slaughter Pigs, 70-87 kg, (US\$/kg)	carcass wt.	232.15	233.25	204.66	} f	13%
France Slaughter Pigs, 70-87 kg, (US\$/kg)	carcass wt.	220.97	220.63	209.69	Ť	5%
Argentina Live Hogs, (US\$/kg)	liveweight	179.81	172.50	189.73	Ļ	-5%
Brazil Live Hogs, (US\$/kg)	liveweight	125.32	122.77	129.98	Ļ	-4%
Chile Live Hogs, (US\$/kg)	liveweight	171.79	169.88	164.11	Ť	5%
Mexico Live Pigs, (US\$/kg)	liveweight	168.34	167.29	191.61	Ŧ	-12%
China Hog Carcass, (US\$/kg)	carcass wt.	2.93	3.02	4.78	Ļ	-39%
	CAN Hog Carcass (US\$/kg) EU-28 Slaughter Pigs, 70-87 kg, (US\$/kg) Denmark Slaughter Pigs, 70-87 kg, (US\$/kg) Germany Slaughter Pigs, 70-87 kg, (US\$/kg) Spain Slaughter Pigs, 70-87 kg, (US\$/kg) France Slaughter Pigs, 70-87 kg, (US\$/kg) Argentina Live Hogs, (US\$/kg) Brazil Live Hogs, (US\$/kg) Chile Live Hogs, (US\$/kg) Mexico Live Pigs, (US\$/kg)	CAN Hog Carcass (US\$/kg)carcass wt.EU-28 Slaughter Pigs, 70-87 kg, (US\$/kg)carcass wt.Denmark Slaughter Pigs, 70-87 kg, (US\$/kg)carcass wt.Germany Slaughter Pigs, 70-87 kg, (US\$/kg)carcass wt.Spain Slaughter Pigs, 70-87 kg, (US\$/kg)carcass wt.France Slaughter Pigs, 70-87 kg, (US\$/kg)carcass wt.Argentina Live Hogs, (US\$/kg)liveweightBrazil Live Hogs, (US\$/kg)liveweightChile Live Hogs, (US\$/kg)liveweightMexico Live Pigs, (US\$/kg)liveweight	LS Lean Hog Carcass, IA/MN, (US\$/kg)carcass wt.1.63CAN Hog Carcass (US\$/kg)carcass wt.149.41EU-28 Slaughter Pigs, 70-87 kg, (US\$/kg)carcass wt.233.38Denmark Slaughter Pigs, 70-87 kg, (US\$/kg)carcass wt.200.87Germany Slaughter Pigs, 70-87 kg, (US\$/kg)carcass wt.238.64Spain Slaughter Pigs, 70-87 kg, (US\$/kg)carcass wt.232.15France Slaughter Pigs, 70-87 kg, (US\$/kg)carcass wt.220.97Argentina Live Hogs, (US\$/kg)liveweight179.81Brazil Live Hogs, (US\$/kg)liveweight125.32Chile Live Hogs, (US\$/kg)liveweight171.79Mexico Live Pigs, (US\$/kg)liveweight168.34	13-Oct-236-Oct-23US Lean Hog Carcass, IA/MN, (US\$/kg)carcass wt.1.631.57CAN Hog Carcass (US\$/kg)carcass wt.149.41151.44EU-28 Slaughter Pigs, 70-87 kg, (US\$/kg)carcass wt.233.38235.14Denmark Slaughter Pigs, 70-87 kg, (US\$/kg)carcass wt.200.87198.92Germany Slaughter Pigs, 70-87 kg, (US\$/kg)carcass wt.238.64243.99Spain Slaughter Pigs, 70-87 kg, (US\$/kg)carcass wt.232.15233.25France Slaughter Pigs, 70-87 kg, (US\$/kg)carcass wt.220.97220.63Argentina Live Hogs, (US\$/kg)liveweight179.81172.50Brazil Live Hogs, (US\$/kg)liveweight171.79169.88Mexico Live Pigs, (US\$/kg)liveweight168.34167.29	13-Oct-23       6-Oct-23       14-Oct-22         US Lean Hog Carcass, IA/MN, (US\$/kg)       carcass wt.       1.63       1.57       2.04         CAN Hog Carcass (US\$/kg)       carcass wt.       149.41       151.44       167.50         EU-28 Slaughter Pigs, 70-87 kg, (US\$/kg)       carcass wt.       233.38       235.14       198.35         Denmark Slaughter Pigs, 70-87 kg, (US\$/kg)       carcass wt.       200.87       198.92       178.27         Germany Slaughter Pigs, 70-87 kg, (US\$/kg)       carcass wt.       233.64       243.99       202.75         Spain Slaughter Pigs, 70-87 kg, (US\$/kg)       carcass wt.       232.15       233.25       204.66         France Slaughter Pigs, 70-87 kg, (US\$/kg)       carcass wt.       220.97       220.63       209.69         Argentina Live Hogs, (US\$/kg)       liveweight       179.81       172.50       189.73         Brazil Live Hogs, (US\$/kg)       liveweight       171.79       169.88       164.11         Mexico Live Pigs, (US\$/kg)       liveweight       171.79       169.88       164.11	13-Oct-23       6-Oct-23       14-Oct-22         US Lean Hog Carcass, IA/MN, (US\$/kg)       carcass wt.       1.63       1.57       2.04       4         CAN Hog Carcass (US\$/kg)       carcass wt.       149.41       151.44       167.50       4         EU-28 Slaughter Pigs, 70-87 kg, (US\$/kg)       carcass wt.       233.38       235.14       198.35       1         Denmark Slaughter Pigs, 70-87 kg, (US\$/kg)       carcass wt.       200.87       198.92       178.27       1         Germany Slaughter Pigs, 70-87 kg, (US\$/kg)       carcass wt.       238.64       243.99       202.75       1         Spain Slaughter Pigs, 70-87 kg, (US\$/kg)       carcass wt.       232.15       233.25       204.66       1         France Slaughter Pigs, 70-87 kg, (US\$/kg)       carcass wt.       220.97       220.63       209.69       1         Argentina Live Hogs, (US\$/kg)       carcass wt.       220.97       220.63       209.69       1         Brazil Live Hogs, (US\$/kg)       liveweight       179.81       172.50       189.73       4         Chile Live Hogs, (US\$/kg)       liveweight       171.79       169.88       164.11       1         Mexico Live Pigs, (US\$/kg)       liveweight       171.79       169.88       164.11       1





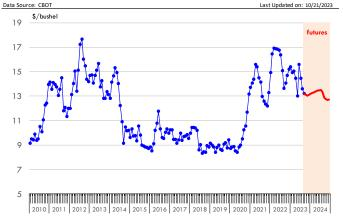
Futures Contracts	Current Week 20-Oct-23	Prior Week 13-Oct-23	Ch. From Last Week		Last real		eek Last Year Last '	
<u>Corn Futures</u>								
Dec '23	495.50	493.25	1	2.25	678.25	J -182.75		
Mar '24	509.00	508.50	t	0.50	684.50	↓ -175.50		
May '24	516.50	516.50	ţ	0.00	685.00	↓ -168.50		
July '24	521.75	521.75	Ļ	0.00	679.50	↓ -157.75		

Nearby Corn. CBOT. Actual + Latest Futures. US\$/bushel



Futures Contracts	Current Week 20-Oct-23	Prior Week 13-Oct-23	Ch. From Last Week		Last Year 19-Oct-22	La	n. From st Year
Soybean Futu		13-000-23			19-001-22		
Nov '23	1302.25	1280.25	t	22.00	1372.50	ţ	-70.25
Jan '24	1320.25	1300.00	t	20.25	1382.75	ţ	-62.50
Mar '24	1331.00	1312.75	t	18.25	1391.75	ţ	-60.75
May '24	1344.00	1326.00	t	18.00	1399.75	Ļ	-55.75

Soybeans. CBOT. Actual + Latest Futures. US\$/bu.



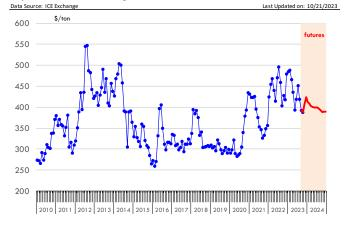


### **Global Commodities**



Futures Contracts	Current Week 20-Oct-23	Prior Week 13-Oct-23	Ch. From Last Week		Last lear		. From st Year
Soybean Me							
Dec '23	423.90	390.00	t	33.90	401.70	t	22.20
Jan '23	412.60	385.90	t	26.70	396.60	t	16.00
Mar '23	402.80	381.00	t	21.80	391.00	t	11.80
May '23	398.80	379.70	t	19.10	388.60	t	10.20

Soybean Meal. CBOT Exchage. Actual + Latest Futures. \$/ton



Futures Contracts	Current Week	Prior Week	Ch. From Last Week		Last Year	Ch. From Last Year	
	20-Oct-23	13-Oct-23			19-Oct-22		
Crude Oil Futures (WTI)							
Nov '23	88.75	87.69	Ť	1.06	85.55	t	3.20
Dec '23	88.08	86.35	Ť	1.73	84.52	t	3.56
Jan '24	86.82	85.08	1	1.74	75.43	t	11.39
Jan '24	85.57	83.89	1	1.68	82.25	t	3.32









# **Estados Unidos**

Miami, FL 33136 1011 Sunnybrook Rd. PH Floor Teléfono: + 1 (305) 290-3720 Fax: +1 (313) 486-6784 E-mail: info@andesgt.com

# México

San Pedro, Nuevo Leon 66269 Av, David Alfaro Siqueiros 106, Col-PISO 17 Valle Oriente Torre KOI Teléfono: +52 554 770 7770

# Colombia Bogotá D.C.

Teléfono: +57 (1) 382 6784

